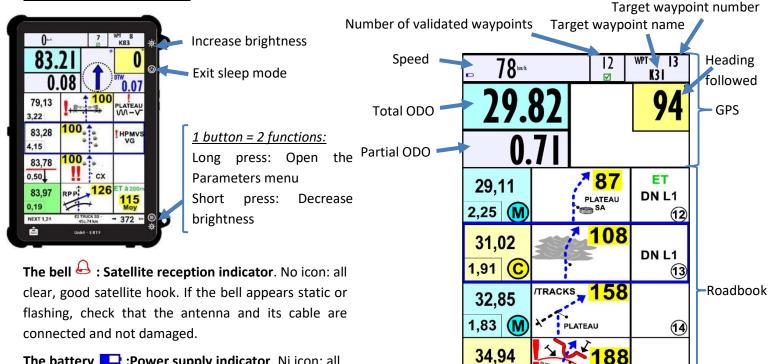
(15)

421

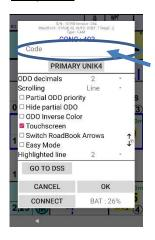
Activation and GPS buttons

Navigation general screen in WPM



The battery :Power supply indicator. Ni icon: all clear, Unik4 power supply by the vehicle battery. If the battery appears static or flashing, check the connections.

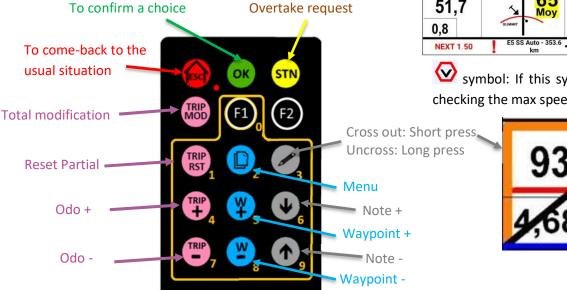
Daily code



Open the Parameters menu by a long press

Enter the 4 numbers code given by organisation and validate with OK

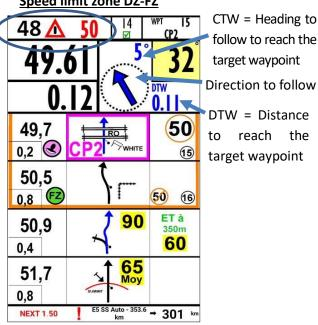
Remote control



Speed limit zone DZ-FZ

2,09

NEXT 1,22

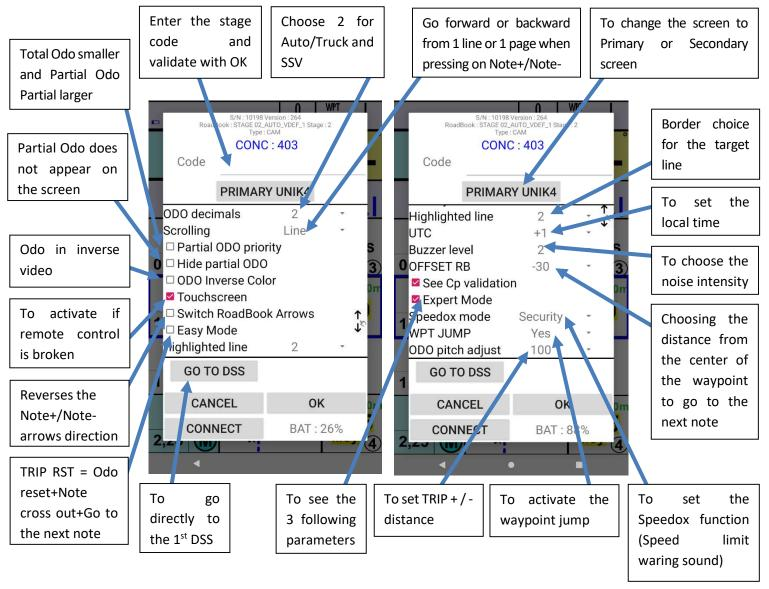


/TRACKS

Symbol: If this symbol appears, the GPS is checking the max speed

Parameters

Default settings are adapted to Rally-Raid navigation. Do not touch it unless you are sure what you are changing.



Sentinel function

Overtaking

You want to overtake: press for a long time (more than 2s) on the yellow button or on the STN button of the remote control to send a signal to the vehicle ahead (less than 200m).

Somebody wants to overtake you: you hear Beep beep beeep – Beep beeep Get ready to let the vehicle pass a.s.a.p.



To inform the vehicle which wants to overtake that you have heard is signal and that you are going to let him pass a.s.a.p.

Press briefly the yellow button or the STN button of the remote control

(less than 2s - which cuts the sound in the cockpit)

If you don't acknowledge receipt of the signal, an acknowledgement of receipt is automatically sent at the end of 6s.

Accident

If you breakdown or if you have a crash <u>in a dangerous place (after a turn or a dune)</u>: press the <u>red Alarm button</u>, you will send a signal to the competitors maximum 250m around regarding the ground.

To stop it, press again the red Alarm button



There is an accident near by: you hear

Beeeep – beeeep – beeeep

Note:

The Overtaking function is inactive when the vehicle is stopped or at the bivouac.

The Alarm function is automatically deactivated as soon as the vehicle runs above 20km/h.